Preschool

HOW TO PLAY

Setup

- Cut out all the pieces included below
- Load the digital number spinner and set it to generate numbers from 1 to 10.


Gameplay

- Lay out all the banana cards on the banana tree game board
- Each player takes a monkey. For each round, each player gets a number from the digital number spinner and then takes the corresponding banana card for his/her monkey.
- After each player has taken a banana card, children compare their cards and see who has more bananas on their card.

MATH SKILLS

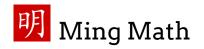
- Enumeration (counting objects)
- Number Comparison
- Number Recognition





MATERIALS

- Monkey figure cutouts
- Banana card cutouts (2 sets of 1-10 bananas)
- Banana tree game board




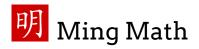
Banana Tree Game Board






Monkeys





Banana Cards 1st set





Banana Cards 2nd set

